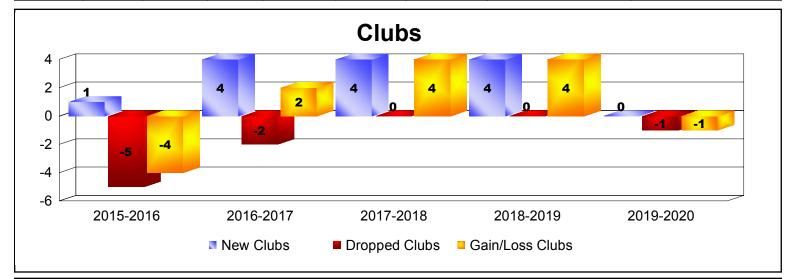
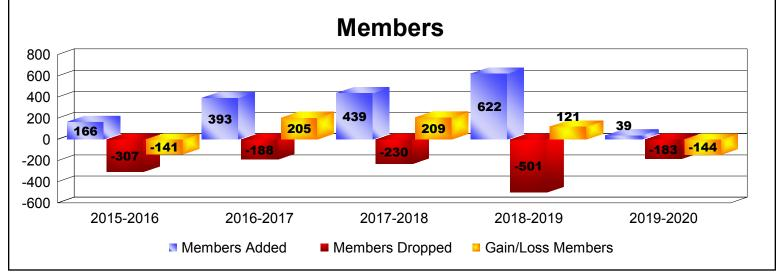
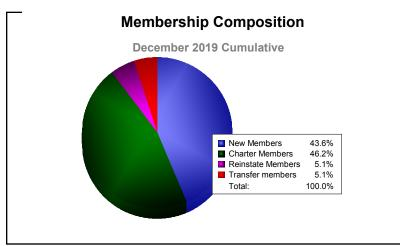
District LA 4

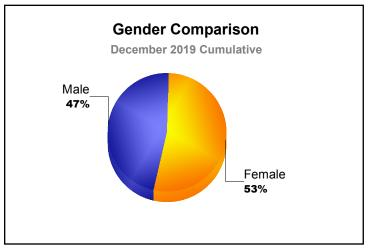
As of December 2019 Cumulative

Year	New Clubs	Dropped Clubs	Gain/ Loss Clubs	New Members	Charter Members	Reinstate Members	Transfer Members	Total Member Added	Total Members Dropped	Gain/ Loss Members
2015-2016	1	-5	-4	120	32	8	6	166	-307	-141
2016-2017	4	-2	2	233	106	49	5	393	-188	205
2017-2018	4	0	4	315	106	6	12	439	-230	209
2018-2019	4	0	4	317	166	134	5	622	-501	121
2019-2020	0	-1	-1	17	18	2	2	39	-183	-144
Average	3	-2	1	200	86	40	6	332	-282	50









MBR0065 Page 1 of 1 1/6/2020 4:32:04AM